## **CDP SCORE REPORT - WATER SECURITY 2022**



### KAZAN SODA ELEKTRİK ÜRETİM A.Ş.

Region Europe

Country/Area Turkey

Questionnaire Metals & mining

Activity Group Other mineral mining

The CDP Score Report allows companies to understand their score and indicate which categories require attention to reach higher scoring levels. This enables companies to progress towards environmental stewardship through benchmarking and comparison with peers, in order to continuously improve their water governance. Investors will additionally receive a copy of the CDP Score Report upon request. For further feedback please contact your account manager or your key CDP contact.

#### Your CDP score

#### Average performance







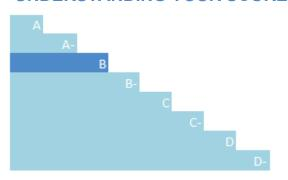


Other mineral mining

Europe

Global Average

#### UNDERSTANDING YOUR SCORE REPORT



KAZAN SODA ELEKTRİK ÜRETİM A.Ş. received a B which is in the Management band. This is the same as the Europe regional average of B, and higher than the Other mineral mining sector average of B-.

Leadership (A/A-): Implementing current best practices

Management (B/B-): Taking coordinated action on water issues

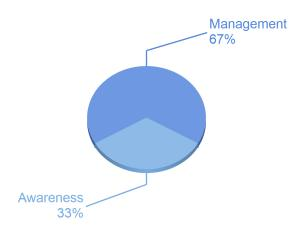
Awareness (C/C-): Knowledge of impacts on, and of, water issues

Disclosure (D/D-): Transparent about water issues

#### **ACTIVITY GROUP PERFORMANCE**

Other mineral mining

Your company is amongst 67% of companies that reached Management level in your Activity Group.



A sample of A-list companies from your Activity Group:

There are no A-List companies in your Activity Group. View the <u>full</u> global A List

<sup>\*</sup>Please note that the peer group average scores are compiled with only investor-requested company scores

# **CDP SCORE REPORT - WATER SECURITY 2022**



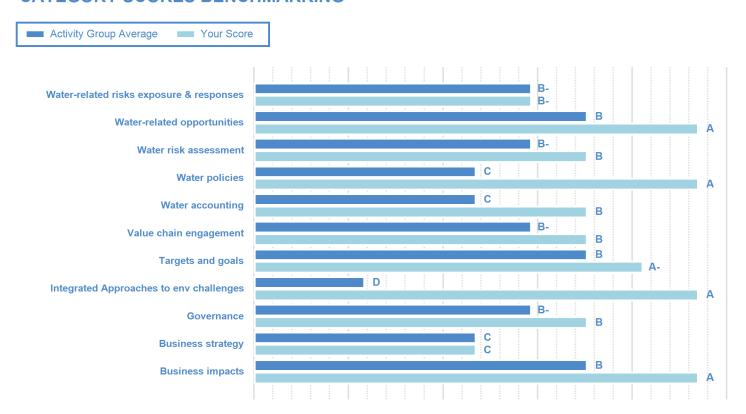
#### **CATEGORY SCORES**



If a company scored C or below, they will not have been scored for Management or Leadership points (the dark blue line represents this).

Please download the **CDP Scoring Introduction** for more information.

#### CATEGORY SCORES BENCHMARKING



Each category score in the bar chart represents the progression within each scoring level. The Context and Verification categories have not been included for category score breakdown as they are not scored at both Management and Leadership levels.

Scoring categories are groupings of questions by topic. They are sub-groups of the 2022 questionnaire modules and are consistent across all sectors. Weighting applied to each category varies across sectors to highlight the areas most important to environmental stewardship in specific sectors.

To find out more about category weightings for each sector, please download the 'CDP Scoring Categories and Weighting' documents.